





Dear EP partners,

We are very proud to introduce you our 2021 new products. **This year is a real refresh wave for EP holds & volumes**. Indeed, we managed to upgrade most of our existing ranges and created new ones. More than ever, we are keen to **bring climbing to everyone**. To fit with actual route setting tendances, each of our shapers created a unique universe and declined it in smaller to bigger shapes.

First, **Shauna's range tripled its size**, following the line of geometric shapes. Like last year, the idea is to be able to create fundamental to big moves, from beginners to athletes, extending climbing possibilities one side to another. **With Shauna's super efficient rails, route setters will definitely be on track!**

Second, we expanded our shaper's network with new incomers: **The Bleaujob Team**. Pierre & Yann are Fontainebleau's hard climbers and great route setters. Also sea lovers, they inspired themselves from the waves for their first range, named Atami. **From XS to giga waves, this range will rock the boat!**

Third, we'd like to tell you more about **Simon, our Swiss knife**. Simon has been our dedicated shaper for more than 3 years now, enhancing the Absolute range with very original prehensions. He has been able to refresh EP's line and to keep the prehensions affordable to the greatest number, both at the same time. In the same spirit, he now launches his own universe: **Simon's range. The range that will give route setters more than one blade to their knife!**

Simon also upgraded our **Kids' range** with 5 new sets. **Each set represents a prehension**: Easy faces are jugs, Intermediates are slopers, Challenge are edges, Smileys are pinches and Joysticks are.. joysticks. All of them in an easy prehension way of course. The idea here is to **sensitize our yougest climbers at the earliest** with all kind of existing prehension. **Take care, they may redpoint routes before us!**

Our wood volumes range, the **Pharao Range**, **also extended** and gave birth to **4 new Pharaos**: Isis, Gizeh, Hathor and Seth. The two first are very small, they may **most likely be used as holds**. The two seconds are definitely big and are conceived for beeing used all together to **create a crack**, for example. **May they give you the strength to top the highest mounts!**

And last but not least, our **fiberglass macros** range has been growing so fast, that we had to create a new universe just for them. The Yin Yang dual texture wok made its effect last year. This is turn for **Ufo and Orb: 6 oval shapes** that do not derogate to the rule: same universe, declined in several prehensions. Will you challenge the most fleeting Orb? **Next Unidentified Flying Object may you!**

We definitely hope you'll enjoy route setting and climbing our brand new colletion. **More are coming, stay tuned!**The whole EP Team.









TECHNICAL INFORMATION

THE MATERIALS

We use two materials for our climbing holds:

- POLYURETHANE: This material is both light and resistant to impact forces. We offer a different choice of colours: bright fluorescent ('fluo') ones.
- POLYESTER: This is the traditional resin used for climbing holds. The touch is dry and the holds are resistant to abrasion.

THE HOLDS COLOURS

We offer a vast selection of colours, depending on the material:

Blue (RAL 3020)

Fluo Orange (PANTONE 805C)











PE POLYESTER



















Fluo Green (PANTONE 802C)

Yellow (PANTONE 116C))

Fluo Green (PANTONE 802C)





QUALITY AND CERTIFICATIONS

• EPS - EXPLOSION PROOF SYSTEM

The EPS system is a patented technology developed by ENTRE-PRISES. If a bolt-on hold should develop a crack or break across the fixing hole, the hold will remain in place connected together by the metal EPS component and the pieces will not fall. This system is implemented on all large volume PE holds.

• EN 12572-3: HOLDS CERTIFICATION

All Entre-Prises holds comply with the European standard for climbing holds. Rigorous tests are randomly carried out on the sets of holds.



• EN 1176-1: PLAYGROUND CERTIFICATION

Entre-Prises offers a large range of holds that are certified to comply with the European standard for playgrounds. They can be used by children older than 2 years.



MAINTENANCE

The climbing holds must be cleaned regularly. Simply wash with warm water and a stiff brush. Do not use any solvent detergent that could weaken the hold. A damaged climbing hold cannot be repaired.



Here are most of the fixing tools we can provide you and their recom-

To help you choose the right screws, you can refer to the "recommended screws" section that is specified in each product description. Please note that this is not exhaustive information and screw size may vary depending on the thickness of your wall.

		_	
	REF.	NAME	RECOMMENDED USE
BOLTS & SCREWS	EQ877	CHC bolts M10*35	Full thread - For indoor bolt-on holds
	EQ878	CHC bolts M10*50	Full thread - For indoor bolt-on holds
	EQ879	CHC bolts M10*70	Full thread - For indoor bolt-on holds
	EQ880	CHC bolts M10*100	Full thread - For indoor bolt-on holds
80	EQ881	CHC bolts M10*120	Standard - For indoor bolt-on holds
	EQ888	CHC bolts M10*140	Standard - For indoor bolt-on holds
	EQ882	CHC bolts M10*160	Standard - For indoor bolt-on holds
	EQ883	CHC bolts M10*180	Standard - For indoor bolt-on holds
	EQ002	FHC bolts M10*35	For indoor bolt-on holds
	EQ001	FHC bolts M10*50	For indoor bolt-on holds
	EQ003	FHC bolts M10*70	For indoor bolt-on holds
	EQ683	FHC bolts M10*100	For indoor bolt-on holds
	EQ684	FHC bolts M10*120	For indoor bolt-on holds
	EQ890	FHC bolts M10*140	For indoor bolt-on holds
	EQ891	FHC bolts M10*160	For indoor bolt-on holds
	EQ892	FHC bolts M10*180	For indoor bolt-on holds
	EQ006	FHC bolts M10*35 STAINLESS STEEL	For outdoor bolt-on holds
	EQ005	FHC bolts M10*50 STAINLESS STEEL	For outdoor bolt-on holds
	EQ007	FHC bolts M10*70 STAINLESS STEEL	For outdoor bolt-on holds
	EQ012	Wood screws 5*40	Use only on wood walls for anti-rotation and screw-on holds
	EQ024	Wood screws 5*70	Use only on wood walls for screw-on volumes
	EQ825	FHC tamper-proof bolts M10*35 STAINLESS STEEL	For playgrounds or unguarded walls Outdoor use
	EQ820	FHC tamper-proof bolts M10*50 STAINLESS STEEL	For playgrounds or unguarded walls Outdoor use
INSERTS	EQ100	Anchoring pins EAM 10*40	Use only on concrete walls Indoor use - For FHC bolts
	EQ101	Anchoring pins EAM 10*40 STAINLESS STEEL	Use only on concrete walls - Outdoor use - For FHC Stainless steel bolts
	EQ200	T-nut inserts M10	Use only on wood walls Indoor use For FHC bolts
TOOLINGS	EQ201 + EQ023	L-shaped bolt-in inserts M10 + wood screws 4*16	Use only on wood walls Indoor use - For FHC bolts
	EQ098	Allen key M6	To be used for FHC installation
	EQ889	Allen key M8	To be used for CHC installation
	EQ097	Allen key M6 FACOM in T shape	To be used for FHC installation
	EQ102	Expansion anchor H10	To be used for anchoring pins installation
	EQ821	Allen key for tamper-proof screws	To be used for FHC tamper-proof bolts installation



OUR INSTALLATION RECOMMENDATIONS

To ensure user safety, the climbing holds require special attention during assembly:

- We recommend the use of a torque wrench set to a maximum of 35 N·M.
- The surface must be flat, unbroken and clean.
- It is essential to use the holes provided for the anti-rotation screws.




Most of our holds are equipped with a dual fixing system that allows the use of different bolts:

- CHC M10 bolts (cylindrical-type)
- FHC M10 bolts (countersunk-type)




P4 . www.entre-prises.nl WWW.ENTRE-PRISES.NL •



DIFFICULTY OF THE ROUTE

To help you in selecting holds, we offer a rating scale for each set.

This is indicative of the complexity of the hold.



THE SIZE OF THE HOLDS

It depends on their average diameter:



0 to 5 cm



5 to 8 cm



11 to 16 cm



16 to 22 cm



22 to 30 cm



Mix

HOW TO CHOOSE HOLDS?

The choice of climbing holds is an important step for the life of your climbing wall.

HERE ARE A FEW TIPS:

OUTDOOR OR INDOOR USE

For outdoor use, we recommend PolyEster holds if the surface is flat. If the surface is curved, PolyUrethane will be better, but we advise avoiding the «fluo» colours. The «Kids» range is ideal for playgrounds.

BOULDERING OR LEAD CLIMBING

Most holds can be used for both disciplines. However, the pure shapes (Absolute, Macros) are often preferred for bouldering as they focus on moves. The sculpted holds (Essential, Yangshuo, Stone Pulse) offer a large selection of grips, an important criteria when considering the line of a lead route.

QUANTITY

- For bouldering: use between 5 and 15 holds for a boulder 4.5 meters high.
- For lead: use 3 to 4 holds per meter for a route, so a classic 12-meters high wall has around 40 holds: 25 hand holds and 15 foot holds. Also, in order not to saturate your wall, we recommend to keep up a maximum of 2 or 3 routes per climbing line.


IMPROVING THE WALL WITH VOLUMES

Climbing is becoming more fun and dynamic.

- For bouldering: volumes completely modify the profile of a wall, and offer new climbing possibilities. We would recommend using between 2 and 5 macros per boulder.
- For lead: the volumes are a way to change the rhythm of a route by providing a point of rest, or a steeper line. 2-3 macros per route is a good starting point.

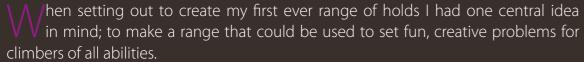


SHAUNA COXSEY	P 8	
ATAMI Waves inspiration	P 22	
SIMON Modern climbing style	P 28	
ABSOLUTE Simplicity and purity of shapes	P 32	
ESSENTIAL The essentials for setting up a wall	P 50	
PACKSReady to use routes and bouldering problems	P 56	
STONE PULSE The grip and detail of granite	P 60	
KIDS	P 66	
FRAINING To reach new heights	P 76	O Gar
WOOD VOLUMES B dimensional climbing	P 82	18
FIBERGLASS MACROS	P 90	



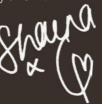
WWW.ENTRE-PRISES.NL • P7 ■





Everything has been designed with the climber in mind. All the edges are rounded and comfortable so they feel good in your hands and the texture of each hold feels nice on your skin. The simple geometric shapes lend themselves to all styles of climbing from fundamental climbing movements right up to elite level climbs of all styles. I really wanted the holds to work on lots of different styles. Also some of the holds across the range interconnect to generate endless possibilities of hold configurations.

I am so excited to see what routesetters do with these holds and hopefully climbers will get as much fun climbing on these holds as I had creating them!





SHAUNA COXSEY

Fundamental climbing movements





Shauna's Edges S

- 3 holds S
- Recommended screws: 9 wood screws 5*40

Ref. EH627











Shauna's Edges L

- 2 holds
- Recommended screws: 6 wood screws 5*40

Ref. EH604





Shaped by Shauna Coxsey



Shauna's Edges M

- 3 holds M
- Recommended screws: 9 wood screws 5*40

Ref. EH599







Shaped by Shauna Coxsey



Shauna's Edges L 2

- 4 holds L
- Recommended screws: 13 wood screws 5*40

Ref. EH612











Shauna's Edges M 2

- 3 holds M
- Recommended screws: 9 wood screws 5*40

Ref. EH613











Shauna's Edges L 3

- •3 holds
- Recommended screws: 9 wood screws 5*40

Ref. EH614









P10 • www.entre-prises.nl



Shauna's Pinches S

- 5 holds
- Recommended screws: 10 wood scews 5*40

Ref. EH618









Shauna's Pinches XL 2

- 3 holds
- XL
- Recommended screws: 3 bolts 10*100 or 12 wood screws 5*40

Ref. EH620









Shauna's Pinches L

- 2 holds
- Recommended screws: 2 bolts 10*70 or 7 wood screws 5*40

Ref. EH619









Shauna's Pinches XLL

- 2 holds XXL
- Recommended screws: 2 bolts 10*120 or 6 wood screws 5*40

Ref. EH629





Shaped by Shauna Coxsey



Shauna's Pinches XL

- 2 holds
- XL
- Recommended screws: 2 bolts 10*70 or 5 wood screws 5*40

Ref. EH600





Shaped by Shauna Coxsey



Shauna's Flat XL

- 7 holds
- XL
- Recommended screws: 22 wood screws 5*40

Ref. EH615







www.entre-prises.nl • P13 P12 • www.entre-prises.nl



Shauna's Rails M

- 12 holds
- Recommended screws: 34 wood screws 5*40


Ref. EH634











Shauna's Rails L

- 2 holds
- L Recommended screws: 6 wood screws 5*40

Ref. EH601











Shauna's Rails L 2

- 2 holds
- Recommended screws: 2 bolts 10*70 or 8 wood screws 5*40













Shauna's Rails XL

- 2 holds
- XL
- Recommended screws: 10 wood screws 5*40

Ref. EH602













Shauna's Rails XL 2

- 2 holds
- Recommended screws: 10 wood screws 5*40

Ref. EH633









Shauna's Triangles L

- 3 holds L
- Recommended screws: 11 wood screws 5*40

Ref. EH616











Shauna's Rails XXL

- 3 holds XXL
- Recommended screws: 1 bolt 10*70 + 2 bolts 10*100 or 12 wood screws 5*40

Ref. EH603





Shaped by Shauna Coxsey



Shauna's Triangles XL

- 3 holds
- XL
- Recommended screws: 9 wood screws 5*40

Ref. EH617











Shauna's Rails XXL 2

- 2 holds
- XXL
- Recommended screws: 2 bolts 10*70 or 14 wood screws 5*40

Ref. EH632







www.entre-prises.nl • P17 P16 • www.entre-prises.nl



Shauna's Jugs L

- 3 holds
- Recommended screws: 11 wood screws 5*40

Ref. EH622









Shauna's Slopers L


- 4 holds
- L Recommended screws: 14 wood screws 5*40

Ref. EH624









Shauna's Jugs XL

- 3 holds XL
- Recommended screws: 3 bolt 10*70 or 20 wood screws 5*40

Ref. EH623









Shauna's Slopers XL

- 2 holds XL
- Recommended screws: 7 wood screws 5*40

Ref. EH605









Shauna's Jugs XXL

- 2 holds
- XXL
- Recommended screws: 1 bolt 10*50 + 1 bolt 10*70 or 8 wood screws 5*40

Ref. EH606



Shaped by Shauna Coxsey





Shauna's Slopers XL 2

- 5 holds
- XL
- Recommended screws: 5 bolt 10*100 + 18 wood screws 5*40

Ref. EH621







www.entre-prises.nl • P19 P18 • www.entre-prises.nl



Shauna's Slopers XL 3

- 3 holds XL
- Recommended screws: 1 bolt 10*100 + 15 wood screws 5*40

Ref. EH625









Shauna's Slopers XXL

- 1 hold XXL
- Recommended screws: 1 bolt 10*140 or 7 wood screws 5*40

Ref. EH635









Nauna's Giga Sloper 1

- 1 holds XXL
- Recommended screws: 9 wood screws 5*40

Ref. EH630










Shauna's Giga Sloper 2


- 1 holds
- XXL
- Recommended screws: 1 bolt 10*160 or 8 wood screws 5*40











From competition to climbing gyms, we were keen to offer a range that would be accessible to as many people as possible.

The shapes are more voluminous and allow 3D climbing, something to play with from beginner to expert.

Atami (wave in Japanese), shoped under «la dent de Crolles», Rhône Alpes, offers a whole range of outstanding shapes.





Atami Feet XS

- 7 holdsXSRecommended screws: 13 wood screws 5*40

Ref. EH637









Atami Jugs L

- 3 holds L
- Recommended screws: 3 bolt 10*50 or 12 wood screws 5*40

Ref. EH640









Atami Feet S

- 8 holdsSRecommended screws: 17 wood screws 5*40

Ref. EH638









Atami Jugs XL1

- 3 holds
 XL
 Recommended screws:
 3 bolt 10*100 or 12 wood screws 5*40

Ref. EH641











- 4 holds
- Recommended screws: 15 wood screws 5*40

Ref. EH639










Atami Jugs XL2

- 3 holds XL
- Recommended screws: 3 bolt 10*120 or 12 wood screws 5*40











- 2 holds XXL Recommended screws: 10 wood screws 5*40

Ref. EH643









Atami Jugs XXL2

- 2 holds
 XXL
 Recommended screws:
 2 bolts 10*120 or 8 wood screws 5*40

Ref. EH644











Atami Jugs Giga

- 1 holdsMACRORecommended screws:6 wood screws 5*40













haper for EP for more than 3 years. Simon continues to expand the Absolute range and is now developing his own range and bringing a wave of originality.

«Shape is a subtle balance between ergonomics and design. inspiration comes from the desire for a technical and comfortable grip. Simple and pure shapes, reflecting a modern climbing style. Forget the superficial, concentrate on the essential. Imagined by the mind, sculpted for reality. For free climbing, for the beauty of movement, for pleasure.»







Simon's Feets S

- 10 holds S
- Recommended screws: 20 wood screws 5*40

Ref. EH653









Simon's Triangles XL

- 3 holds XL
- Recommended screws: 1 bolt 10 *100 + 10 wood screws 5*40

Ref. EH646







Simon's Edges S

- 5 holds S
- Recommended screws: 10 wood screws 5*40

Ref. EH651













- 5 holds M
- Recommended screws: 10 wood screws 5*40

Ref. EH652









Simon's Jugs L

- 4 holds

- Recommended screws: 4 bolts 10*100 or 12 wood screws 5*40

Ref. EH649









Simon's Jugs XL 1

- 3 holds XL
- Recommended screws: 3 bolts 10*100 or 9 wood screws 5*40

Ref. EH647









Simon's Jugs M

- 5 holds M
- Recommended screws: 5 bolts 10 *70 or 15 wood screws 5*40

Ref. EH650









Simon's Jugs XL 2

- 3 holds XL
- Recommended screws:
- 3 bolts 10*100 or 12 wood screws 5*40












The "Absolute" holds have been specially designed for bouldering. This sleek range has been designed to focus on creating specific types of move: one hold, one grip.

These holds are all made of PolyUrethane: this allows them to be light and shockproof, as well as increasing their lifespan.

For more precision, most "Absolute" holds can be fixed with bolts or wooden screws. It is also possible to attach small holds to larger holds using wooden screws. The holds are classified by type of grip, then by size. Shape by Simon Favrot

ABSOLUTE Simplicity and purity of shapes





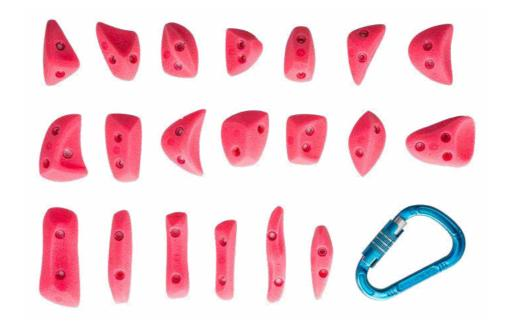
Absolute Feet XS 1

- 20 holds
- XS
- Recommended screws: 43 wood screws 5*40

Ref. EH546







Absolute Feet XS 4

- 20 holds
- XS
- Recommended screws: 42 Wood screws 5*40

Ref. EH563







Absolute Feet XS 2

- 10 holds
- XS
- Recommended screws: 10 bolts 10*35

Ref. EH382







Absolute Organic Feet S

- 10 holds \$
- Recommended screws: 2 bolts 10*35 + 8 bolts 10*50

Ref. EH571







Absolute Feet XS 3


- 20 holds
- XS
- Recommended screws: 40 wood screws 5*40

Ref. EH550









Absolute Crater Feet S

- 10 holds
- 5
- Recommended screws: 10 bolts 10*35

Ref. EH572





www.entre-prises.nl • P35 P34 • www.entre-prises.nl



Absolute Drained Edges XS

- 10 holds
- XS
- Recommended screws: 20 wood screws 5*40

Ref. EH565







Absolute Edges S 1

- 10 holds
- Recommended screws: 25 wood screws 5*40

Ref. EH533











• Recommended screws: 13 wood screws 5*40

Ref. EH560









Absolute Drained Edges M

- 5 holds
- M
- Recommended screws: 2 bolts 10*35 + 1 bolt 10*50 + 2 bolts 10*70

Ref. EH566







Absolute Edges M

- 10 holds
- Recommended screws: 10 bolts 10*35 + 10 wood screws 5*40 or 20 wood screws 5*40

Ref. EH551








Absolute Drained Edges L

- 5 holds
- Recommended screws: 3 bolts 10*50 + 2 bolts 10*70 + 3 wood screws 5*40

Ref. EH567







Absolute Edges L

- 22 holds
- Recommended screws: 10 bolts 10*50 + 24 wood screws 5*40

Ref. EH377





www.entre-prises.nl • P37 P36 • www.entre-prises.nl



Absolute Spheres M

- 3 holds
- Recommended screws: 3 bolts 10*100 + 3 wood screws 5*40

Ref. EH575







Absolute Pinches M

- 10 holds
- Recommended screws: 10 bolts 10*50 + 10 wood screws 5*40 or 20 wood screws 5*40

Ref. EH549







Absolute Spheres L

- 2 holds
- Recommended screws: 2 bolts 10*100 + 2 wood screws 5*40

Ref. EH568







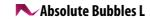
Absolute Pockets L

- 10 holds L
- Recommended screws: 10 bolts 10*50 + 10 wood screws 5*40 or 20 wood screws 5*40

Ref. EH552







- 6 holds
- Recommended screws: 4 bolts 10*70 + 2 bolts 10*100 + 6 wood screws 5*40

Ref. EH564







Absolute Sharp Triangles XL


- 3 holds
- XL
- Recommended screws: 2 bolts 10*70 + 1 bolt 10*100 or 10 wood screws 5*40

Ref. EH562





P38 • www.entre-prises.nl www.entre-prises.nl • P39



Absolute Drop Slopers L

- 5 holds
- Recommended screws: 20 wood screws 5*40

Ref. EH592







Absolute Wings M

- 5 holds M
- Recommended screws: 3 bolts 10 *35 + 5 wood screws 5*40 or 13 wood screws 5*40

Ref. EH579







Absolute Drop Knobs L

- 5 holds
- Recommended screws: 1 bolt 10 *100 + 3 bolts 10*120 + 1 bolt 10*140 or 19 wood screws 5*40

Ref. EH581








Absolute Shields M

- 5 holds
- Recommended screws: 5 bolts 10*70 or 15 wood screws 5*40

Ref. EH589







Absolute Drop Pinches XL

- 5 holds XL
- Recommended screws: 2 bolts 10*100 + 1 bolt 10 *120 + 1 bolt 10*140 or 25 wood screws 5*40

Ref. EH580










Absolute Shields XL

- 3 holds XL
- Recommended screws: 2 bolts 10*50 + 1 bolt 10*70 or 12 wood screws 5*40

Ref. EH583







Absolute Blobs XL

- 3 holds
- XL
- Recommended screws: 3 bolts 10*120 or 16 wood screws

Ref. EH576







Absolute Shields XXL


- 2 holds XXL
- Recommended screws: 1 bolt 10*100 + 1 bolt 10*120 or 12 wood screws 5*40

Ref. EH577





P40 • www.entre-prises.nl www.entre-prises.nl • P41



Absolute Jugs M 1

- 20 holds
 M
 Recommended screws:
 20 bolts 10*50 + 20 wood screws 5*40

Ref. EH509







Absolute Jugs XL 3

- 5 holds XL
- Recommended screws: 5 bolts 10*70

Ref. EH588







Absolute Jugs XXL

- 1 hold XXL
- Recommended screws: 1 bolt 10*50 + 1 wood screw 5*40

Ref. EH515







Absolute Moons XXL

- 3 holds XXL
- Recommended screws: 2 bolts 10*140 + 1 bolt 10*160 or 16 wood screws 5*40









Absolute Asteroids XL

- 3 holds
- XL
- Recommended screws: 2 bolts 10*70 + 1 bolt 10*100 + 3 wood screws 5*40

Ref. EH569







Absolute Triangles XL

- 3 holds
- XL
- Recommended screws: 1 bolt 10*140 + 2 bolts 10*110 + 3 wood screws 5*40 or 9 wood screws 5*40

Ref. EH535







Absolute Triangles XXL

- 1 hold
- XXL
- Recommended screws: 1 bolt 10*140 + 1 wood screw 5*40 or 3 wood screws 5*40

Ref. EH539







- Recommended screws: 1 bolt 10*140 + 1 wood screw 5*40

Absolute Whale Jugs XXL

Ref. EH570







Absolute Pinches XXL 1

- 5 holds XXL

- Recommended screws: 5 bolts 10*100 + 10 wood screws 5*40

Ref. EH556









Absolute Rails XXL

- 3 holds XXL
- Recommended screws: 3 bolts 10*100 or 13 wood screws

Ref. EH582





P44 • www.entre-prises.nl www.entre-prises.nl • P45




Absolute Slopers L

- 10 holds
- Recommended screws: 10 bolts 10*70 + 10 wood screws 5*40

Ref. EH508







Absolute Slopers XL

- 5 holds
- XL
- Recommended screws: 4 bolts 10*70 + 1 bolt 10*100 + 5 wood screws 5*40 or 20 wood screws 5*40

Ref. EH536







Absolute Slopers XXL 1

- 1 hold
- XXL
- Recommended screws: 1 bolt 10*120 + 1 wood screw 5*40 or 5 wood screws 5*40

Ref. EH537









Absolute Slopers XXL 2

- 1 hold
- XXL
- Recommended screws: 1 bolt 10*120 + 1 wood screw 5*40 or 5 wood screws 5*40

Ref. EH538









Absolute Kayaks XXL

- 3 holds
- XXL
- Recommended screws: 1 bolt 10*50 + 2 bolts 10*70 or 13 wood screws 5*40

Ref. EH559







Absolute Eclipses XXL

- 3 holds
- XXL
- Recommended screws: 2 bolts 10*100 + 1 bolt 10*70 + 3 wood screws 5*40 or 6 wood screws 5*40

Ref. EH547







Absolute Giga Eclipse XXL

- 1 hold
- XXL
- Recommended screws: 1 bolt 10*100 or 4 wood screws 5*40

Ref. EH561









Absolute Flat Eclipse XXL

- 1 hold XXL
- Recommended screws: 1 bolt 10*70 or 5 wood screws 5*40

Ref. EH584





www.entre-prises.nl • P47 P46 • www.entre-prises.nl



Absolute Bowl XXL 1

- 1 hold XXL
- Recommended screws: 1 bolt 10*120 or 5 wood screws 5*40

Ref. EH590










Absolute Drop XXL 1

- 1 hold XXL
- Recommended screws: 1 bolt 10*160 or 7 wood screws 5*40

Ref. EH585








Absolute Bowl XXL 2

- 1 hold XXL
- Recommended screws: 1 bolt 10*160 or 6 wood screws 5*40

Ref. EH591







Absolute Drop XXL 2

- 1 hold XXL
- Recommended screws: 9 wood screws 5*40

Ref. EH587







Absolute Drop XXL 3



- Recommended screws: 6 wood screws 5*40

Ref. EH586









Absolute Bowl XXL 3

- 1 hold XXL
- Recommended screws: 1 bolt 10*70 or 5 wood screws 5*40

Ref. EH593







Absolute Drop XXL 4

- 1 hold XXL
- Recommended screws: 6 wood screws 5*40

Ref. EH654







P48 • www.entre-prises.nl





The "Essential" holds are principally used for climbing walls. With simple shapes, they create a good foundation for any climbing wall, whatever the desired difficulty.

All of the holds in this range are made of PolyEster: they are resistant to abrasion and can be used outdoors.

The holds are classified by type of grip, then by size.

ESSENTIAL The essentials for equipping a wall



Essential Feet XS 2

- 10 holds
- XS
- Recommended screws: 10 bolts 10*35 + 10 wood screws 5*40

Ref. EH362








Essential Jugs M 1

- 10 holds
- XL
- Recommended screws: 10 bolts 10*50 + 10 wood screws 5*40

Ref. EH553







Essential Pyramid Feet S

- 10 holds S
- Recommended screws: 7 bolts 10*50 + 3 bolts 10*35

Ref. EH574







Essential Pockets L

- 10 holds
- Recommended screws: 10 bolts 10*50 + 10 wood screws 5*40

Ref. EH125







Essential Round Feet S

- 10 holds
- Recommended screws: 7 bolts 10*50 + 3 bolts 10*35

Ref. EH573







Essential Jugs L 1

- 15 holds L
- Recommended screws: 15 bolts 10*50 + 15 wood screws 5*40

Ref. EH313





P52 • www.entre-prises.nl www.entre-prises.nl • P53



Essential Jugs L 2

- 10 holds
- Recommended screws: 10 bolts 10*70 + 10 wood screws 5*40

Ref. EH384







Essential Jugs L 3

- 5 holds L
- Recommended screws: 5 bolts 10*70 + 5 wood screws 5*40

Ref. EH385







Essential Jugs XL


- 10 holds
- Recommended screws: 10 bolts 10*50 + 10 wood screws 5*40











This range of packs offers sets of different sizes and various holds. According to the type of pack, the holds can be used for bouldering or climbing walls. They allow easy route-setting at a lower cost.

All of the holds in this range are made of PolyEster: they are resistant to abrasion and can be used outdoors.

Their adaptability is perfect for communities and intensive use.

PACKS
Ready to use routes
and bouldering problems




Chill Out 30

- 30 holds
- A
- Recommended screws: 30 bolts 10*70 + 30 wood screws 5*40

Ref. EH555







Salathe 3

- 30 holds
- A
- Recommended screws: 30 bolts 10*70 + 30 wood screws 5*40

Ref. EH381








Chill Out 40

- 40 holds
- **Α** Λ
- Recommended screws: 40 bolts 10*70 + 40 wood screws 5*40

Ref. EH557








Club 3

- 50 holds
- A
- Recommended screws: 40 bolts 10*50 + 10 bolts 10*70 + 50 wood screws 5*40

Ref. EH148








Lead Setting 40

- 40 holds
- A
- Recommended screws: 15 bolts 10*35 + 25 bolts 10*50 + 40 wood screws 5*40
- Provided with a route setting Kit

Ref. EH554







Club 50

- 50 holds
- A
- Recommended screws: 40 bolts 10*50 + 10 bolts 10*70 + 50 wood screws 5*40

Ref. EH332





P58 • www.entre-prises.nl • P59






Granite offers a natural look and exceptional shape. Available in various shapes, this series allows you to play with the grip feeling: the texture of the holds was worked by our shapers in such a way as to reproduce the feel of granite.

The grips are subtile and require precision in order to improve your climbing ability.

All of the holds in this range are made of PolyEster: they are resistant to abrasion and can be used outdoors.

STONE PULSE The grip and detail of granite




Pulse Feet XS

- 10 holds
- XS
- Recommended screws: 10 bolts 10*35 + 10 wood screws 5*40

Ref. EH526








Pulse Jugs M

- 8 holds
- Recommended screws: 8 bolts 10*50 + 8 wood screws 5*40

Ref. EH529







Pulse Feet S

- 15 holds S
- Recommended screws: 15 bolts 10*50 + 15 wood screws 5*40

Ref. EH527








Pulse Jugs XL

- 5 holds XL
- Recommended screws: 5 bolts 10*70 + 5 wood screws 5*40

Ref. EH519







Pulse Edges M

- 7 holds
- Recommended screws: 7 bolts 10*50 + 7 wood screws 5*40

Ref. EH528







Pulse Pinches M

- 10 holds
- M
- Recommended screws: 10 bolts 10*70 + 10 wood screws 5*40

Ref. EH521





www.entre-prises.nl • P63 P62 • www.entre-prises.nl



Pulse Pockets XL

- 5 holds
 XL
 Recommended screws:
 5 bolts 10*70 + 10 wood screws 5*40

Ref. EH531







Pulse Pack

- 30 holds
 A
 Recommended screws:
 30 bolts 10*50 + 30 wood screws 5*40









The ENTRE-PRISES "Kids" range of soft and ergonomic grips are adapted for the hands of children! These holds can be used to route-set paths on a climbing wall, or build many fun traverses.

As they are certified for playgrounds, they guarantee safety for children.

The PolyEster holds are resistant to abrasion, especially sneaker use, and can be used outdoors.







Easy

- 5 holds
- L
 Recommended screws:
 5 bolts 10*70 + 5 wood screws 5*40

Ref. EH607









► Intermediate

- 5 holds L
- Recommended screws: 5 bolts 10*70 + 5 wood screws 5*40

Ref. EH608











Challenge

- 5 holds
- Recommended screws: 5 bolts 10*70 + 5 wood screws 5*40

Ref. EH609











Faces Smiley

- 5 holds L
- Recommended screws: 5 bolts 10*70 + 5 wood screws 5*40

Ref. EH610











NJoysticks

- 3 holds XL
- Recommended screws: 5 bolts 10*70 + 5 wood screws 5*40

Ref. EH611









www.entre-prises.nl • P69 P68 • www.entre-prises.nl



Alphabet

- 26 holds
- Recommended screws: 26 bolts 10*50

Ref. EH066









Numbers

- 10 holds
- Recommended screws: 10 bolts 10*50

Ref. EH067










Kids

- 20 holds
- M
- Recommended screws: 20 bolts 10*50 + 20 wood screws 5*40

Ref. EH074







Kids 2

- 20 holds M
- Recommended screws: 20 bolts 10*50 + 20 wood screws 5*40

Ref. EH323









Kids 3

- 20 holds M
- Recommended screws: 20 bolts 10*50 + 20 wood screws 5*40

Ref. EH510







P70 • www.entre-prises.nl www.entre-prises.nl • P71




Tic

- 20 holds
- Recommended screws: 20 bolts 10*50

Ref. EH134







► Tac

- 10 holds M
- Recommended screws: 10 bolts 10*50

Ref. EH135










Toe

- 10 holds
- M
- Recommended screws: 10 bolts 10*50 + 10 wood screws 5*40

Ref. EH136








Climb-it

- 20 holds
- M
- Recommended screws: 20 bolts 10*50 + 20 wood screws 5*40

Ref. EH129







Kineduc

- 12 holds
- M
- Recommended screws: 12 bolts 10*50 + 12 wood screws 5*40

Ref. EH380





www.entre-prises.nl • P73 P72 • www.entre-prises.nl




Instinct 2

- 22 holds
 M
 Recommended screws:
 22 bolts 10*50 + 22 wood screws 5*40

Ref. EH355







Pedagogs


- 40 holds
- Recommended screws: 40 bolts 10*50 + 10 wood screws 5*40

Ref. EHN001









Didactics

- 50 holds
- Recommended screws: 50 bolts 10*50 + 20 wood screws 5*40

Ref. EHN002













Practice and training enable climbers to grow and develop.

For this, we offer fun, new, compact hangboards made with the revolutionary texture "SoftTouch", specially developed to protect your skin while training.

Campus rungs and wooden balls allow you to progress by introducing new grips and various moves. These tools allow you to work, among others, the strength of your fingers, forearms and biceps.



Campus Sphere M

- 2 holds
- Recommended screws: 2 bolts 10*100

Ref. EH545







Campus Crimps

- 4 holds 38*2*5cm
- Recommended screws: 16 wood screws 5*40

Ref. EH542













Campus Sphere L

- 2 holds L
- Recommended screws: 2 bolts 10*100

Ref. EH543







Campus Edges

- 4 holds38*3*5cmRecommended screws: 16 wood screws 5*50

Ref. EH541











- 2 holds XL
- Recommended screws: 2 bolts 10*100

Ref. EH544







Campus Jugs

- 4 holds 38*4*5cm
- Recommended screws: 16 wood screws 5*70

Ref. EH540

















P78 • www.entre-prises.nl



► Hangtime 2

- 1 board55*16*6cmScrews included:3 wood screws 5*60

Ref. EA009











Kineboard

- 1 board60*20*12cmScrews included:4 wood screws 5*60

Ref. EA007













NTRE-PRISES offers you a complete range of volumes. They will allow you to create new moves and rethink the geometry of your walls in a simple and effective manner.

The "Pharao" range is a set of plywood volumes that come in different geometric shapes. They can be easily assembled together to create more complex shapes.

The bolt-on holds can be fixed on the surfaces of the volumes as there are numerous threaded inserts. In addition, the resin volumes offer organic shapes perfect for bouldering.

WOOD VOLUMES 3 dimensional climbing





Isis

- 1 volume 40*40*15cm

- Recommended screws: 4 wood screws 5*70

Ref. EMS087







Available in:













Gizeh

- 3 volumes 3*20*18*10cm
- Recommended screws: 8 wood screws 5*70

Ref. EMS088








Available in:











Amon

- 1 volume 40*40*20cm
- Recommended screws: 8 wood screws 5*70

Ref. EMS079







Available in:











- 1 volume 40*35*20cm
- Recommended screws: 6 wood screws 5*70

Ref. EMS069







Available in:













Horus

- 1 volume 40*35*20cm
- Recommended screws: 6 wood screws 5*70

Ref. EMS068



















Hathor

- 2 volumes 94*35*15 & 103*70*15cm
- Recommended screws: 15 wood screws 5*70

Ref. EMS085








Available in:










Ramses

- 2 volumes
- 80*70*20cm
- Recommended screws: 18 wood screws 5*70

Ref. EMS067








Available in:











Seth

- 2 volumes
- 60*60*20 & 55*45*20cm
- Recommended screws: 18 wood screws 5*70

Ref. EMS086








Available in:











Cleopatra

- 1 volume 116*40*32cm
- Recommended screws: 13 wood screws 5*70

Ref. EMS066








Available in:











Sobek

- 1 volume
- 40*80*35cm Recommended screws: 12 wood screws 5*70

Ref. EMS080








Available in:













• 1 volume • 80*77*33cm

- Recommended screws: 14 wood screws 5*70

Ref. EMS065





















► Imothep

- 2 volumes133*100*20cmRecommended screws: 20 wood screws 5*70

Ref. EMS070








Available in:









Keops

- 1 volume80*70*32cmRecommended screws:9 wood screws 5*70

Ref. EMS064










Available in :











Anubis

- 1 volume80*70*33cmRecommended screws:12 wood screws 5*70

Ref. EMS063






















ibreglass Macros have always been present in ENTRE-PRISES Range. Iconic shapes such as Wok, Taijitu and Bubble have become a must-have standard.

From local gyms to world Championships, Route-setters are always finding new ways of using them! This is why they are also part of IFSC official sport equipment catalogue.

This year, the Wok is now upgraded in Dual Texture creating a Yin Yang for trendy routes with better visual aspect!







Ufo 1

- 1 macro
- 72*72*26cm
- Recommended screws: 6 woodscrews 5*40

Ref. EMS090







Available in:











Orb 3

- 2 macro
- 53*53*29
- Recommended screws: 6 woodscrews 5*40

Ref. EMS093





















- 1 macro
- 74*78*33cm
- Recommended screws: 6 woodscrews 5*40

Ref. EMS091

























Orb 4

- 1 macro
- 51*51*28cm
- Recommended screws: 6 woodscrews 5*40

Ref. EMS094









Available in:













Orb 2

- 1 macro
- 40*41*20cm
- Recommended screws: 6 woodscrews 5*40

Ref. EMS092

























- 1 macro 60*61*46cm

Ufo 2

• Recommended screws: 10 woodscrews 5*40

Ref. EMS095





























- 1 volume 75*50cm
- Recommended screws: 8 wood screws 5*70

Ref. EMS051







Available in:













- 1 volume 80*30cm
- Recommended screws: 10 wood screws 5*70

Ref. EMS035







Available in:













Wok S

- 1 volume
- 60*20cm
- Recommended screws: 8 wood screws 5*70

Ref. EMS033







Available in:













Yin Yang Wok

- 1 volume
- 60*20cm
- Recommended screws: 8 wood screws 5*70

Ref. EMS089F













Bubble

- 1 volume
- 60*30cm
- Recommended screws: 8 wood screws 5*70

Ref. EMS062













